

## CRUSADER GAME NOTES Valparaiso at #23/20 Butler

Saturday, December 5, 2009 - 6 p.m. CST

Men's Basketball Contact: Aaron Leavitt Aaron.Leavitt@valpo.edu 219.464.6953 (phone) \* 219.464.5762 (jax) 1009 Union Street \* Valparaiso, IN \* 46383 nvnv.valpoathletics.com

## 2009-2010 CRUSADER SCHEDULE

DATE	OPPONENT	TIME	RESULT
Nov. 1	Indianapolis !	4 p.m.	L 88-83
Nov. 13	at Ball State	6 p.m.	L 88-78
Nov. 15	at #6/4 North Carolina	3 p.m.	L 88-77
Nov. 19	IU-South Bend	7:05 p.m.	W 78-56
Nov. 22	at #2/2 Michigan State #	11 a.m.	L 90-60
Nov. 27	at Georgia Southern #	6:30 p.m.	W 97-89
Nov. 28	vs. Troy #	2 p.m.	L 80-64
Nov. 29	vs. Arkansas-Fort Smith #	noon	W 86-74
Dec. 5	at #23/20 Butler *	6 p.m.	
Dec. 9	at Purdue	6 p.m.	
Dec. 12	Toledo	2 p.m.	
Dec. 19	Concordia (Wis.)	7:05 p.m.	
Dec. 22	at IPFW	6 p.m.	
Dec. 27	at Akron	1 p.m.	
Dec. 31	Milwaukee *	7:05 p.m.	
Jan. 2	Green Bay *	7:05 p.m.	
Jan. 8	at Detroit *	6 p.m.	
Jan. 10	at Wright State *	3 p.m.	
Jan. 14	Youngstown State *	7:05 p.m.	
Jan. 16	Cleveland State *	1 p.m.	
Jan. 21	at UIC *	7 p.m.	
Jan. 23	at Loyola *	3 p.m.	
Jan. 29	at Milwaukee *	7 p.m.	
Jan. 31	at Green Bay *	1 p.m.	
Feb. 4	Wright State *	7:05 p.m.	
Feb. 6	Detroit *	1 p.m.	
Feb. 8	UIC *	7:05 p.m.	
Feb. 11	at Cleveland State *	6 p.m.	
Feb. 13	at Youngstown State *	6:05 p.m.	
Feb. 17	Loyola *	7:05 p.m.	
Feb. 20	at TBA (BracketBusters)	TBA	
Feb. 26	Butler *	8 p.m.	
Mar. 2-9	at Horizon League Championshi	ips	
All times Central.			
Home games in bold and played at Athletics-Recreation Center.			
! - indicates exhibition game			

! - indicates exhibition game # - at Legends Classic (Campus sites/Statesboro, Ga.) \* - indicates Horizon League game

## 2009-2010 CRUSADER ROSTER

#	Name	Pos.	Ht.	Wt.	Yr.	Hometown/High School [Prev. School]
1	Michael Rogers	G	6'6"	215	Jr.	Kingston, Jamaica/Redemption [NY] Christian
3	Hrvoje Vucic	С	7'1"	220	Fr.	Split, Croatia/Faust Vrancic
4	Cory Johnson	F	6'7"	225	R-Jr.	Duluth, Minn./Duluth East (Iowa State)
5	Cameron Witt	F	6'9''	215	So.	Launceston, Tasmania, Australia/Launceston
10	Brandon McPherson	G	6'1"	210	R-Sr.	Indianapolis, Ind./Lawrence North
11	Nick Shelton	G	5'11"	150	So.	Frankenmuth, Mich./Frankenmuth
14	Howard Little	G	6'3''	205	Jr.	Chicago, Ill./Stoneridge [Calif.] School
15	Erik Buggs	G	<b>5'10''</b>	155	So.	Memphis, Tenn./Mitchell
20	Tommy Kurth	G	6'1"	175	Fr.	Osceola, Ind./Penn
23	Matt Kenney	G	6'3"	205	Fr.	Mooresville, Ind./Mooresville
32	Brandon Wood	G	6'2''	190	R-So.	Kokomo, Ind./Kokomo (Highland C.C./Southern Ill.)
33	Chris Halvorsen	F	6'8''	190	Fr.	St. Paul, Minn./Henry Sibley
42	Milos Milosevic	F	6'7"	235	So.	Bar, Montenegro/Oakmont [Calif.] H.S. (Yuba College)
45	Ryan Broekhoff	G	6'6''	185	Fr.	Frankston, Victoria, Australia/Australian Institute of Sport
	Head Co	ach: H	omer D	rew (	William	Jewell '66) - 21 <sup>st</sup> season
	Associate I	Head C	loach: <b>B</b>	ryce I	Drew (V	Valparaiso '98) - 5 <sup>th</sup> season
	Assistant					l [Tenn.] '01) - 8 <sup>th</sup> season;
						00) - 3 <sup>rd</sup> season
	Student Assistant: Jake Diebler (Valparaiso '09) - 1st season					
	Graduate Assistant: Dan Hartfield (Green Bay '09) - 1st season					

**The Matchup:** Valparaiso continues its challenging early-season stretch of games Saturday, as the December league weekend brings about a trip to nationally-ranked in-state rival Butler. It will be the third game already this season in which the Crusaders have taken on one of the nation's top-25 teams.

Last Weekend: Valparaiso posted a 2-1 record in action at the Statesboro Subregional, defeating host Georgia Southern and Arkansas-Fort Smith while falling to 2009 postseason participant Troy. Brandon Wood was named to the All-Tournament Team after averaging 23.3 ppg and 6.7 rpg while shooting at a 60% clip from the field on the weekend, including a Legends Classic-record and Valpo Division I-high 39 points on 13-of-18 shooting against Georgia Southern. Cory Johnson added 17.0 ppg and 7.3 rpg on 57.1% shooting, with a season-best 26 points on 12-of-16 shooting in the finale against the Lions.


**Series History:** The most-common opponent in Crusader men's basketball history, Valpo has taken on Butler on the hardwood 96 times since the initial meeting in 1934-35. The Bulldogs hold a 64-32 lead in the all-time series, including most recently a 59-51 victory in Indianapolis on Jan. 30, 2009 when Butler entered as the 13th-ranked team in the nation. Valpo earned its first lead of the game with just over six minutes to play, and following 11 straight Butler points, fought back to within two points with 90 seconds to play, but could not forge back into a tie. Urule Igbavboa led the Crusaders nearly across the board with 15 points, eight rebounds, five assists and four blocks, while Logan Jones added ten points off the bench.

Following the Crusaders: Saturday's game, as always, can be heard live on the Valpo Sports Radio Network (WAKE, 1500 AM, Valparaiso; WEFM, 95.9 FM, Michigan City; WLPR, 89.1 FM, Lowell). Veteran broadcaster Todd Ickow returns for his 19th season on play-by-play for the Crusaders, while Valpo alumnus Andy Viano will handle the color commentary. WVUR, Valpo's student station, will also be broadcasting the game over its airwaves with Mike Targonski and Neal Janssen calling the action. Video for the game will be available through the Horizon League Network, while links for VSRN audio, video and live statistics can be found at www.valpoathletics.com.

## SPORTS MEDIA RELATIONS

Requests to cover home games should be made through Aaron Leavitt, Associate Director of Sports Media Relations, by contacting 219-464-6953. Seating is available courtside at the ARC for working media. Media guides, game notes and statistics from both schools will be available to working media.

During the week, all player and coach interview requests should be directed to Aaron Leavitt. Media planning to attend practice should call ahead to Leavitt to confirm practice time. Game-day interviews prior to the match are not permitted. Coach Drew and requested players, as well as requested visiting personnel, will be available following the game.



## CRUSADER GAME NOTES Valparaiso at #23/20 Butler

Saturday, December 5, 2009 - 6 p.m. CST

Men's Basketball Contact: Aaron Leavitt Aaron.Leavitt@valpo.edu 219.464.6953 (phone) \* 219.464.5762 (jax) 1009 Union Street \* Valparaiso, IN \* 46383 nnnv.valpoathletics.com

HORIZON LEAGUE STANDINGS (as of Dec. 3)

TEAM	HL	OVR		
Loyola	0-0	4-1		
Green Bay	0-0	6-2		
Butler	0-0	5-2		
Milwaukee	0-0	5-2		
Detroit	0-0	4-2		
Wright State	0-0	3-2		
Youngstown State	0-0	3-3		
Cleveland State	0-0	3-4		
Valparaiso	0-0	3-4		
UIC	0-0	1-3		

## SCHEDULE

Thursday, December 3 \*Youngstown State at Detroit, 6 p.m. \*Loyola at Green Bay, 7 p.m. \*UIC at Milwaukee, 7 p.m. \*Cleveland State at Wright State, 8 p.m.

Saturday, December 5 \*Cleveland State at Detroit, noon \*Valparaiso at Butler, 6 p.m. \*Youngstown State at Wright State, 6 p.m. \*Loyola at Milwaukee, 7 p.m. \*UIC at Green Bay, 7 p.m.

**Tuesday, December 8** Butler vs. Georgetown, 6 p.m. Tennessee State at Detroit, 6 p.m. Wright State at Toledo, 6 p.m. Milwaukee at Marquette, 7 p.m.

Wednesday, December 9 \*Valparaiso at Purdue, 6 p.m. Wisconsin at Green Bay, 7 p.m. **Division I Scoring Record:** Since Valparaiso made its move to the Division I ranks in the late 1970's, the Crusaders have had a number of players who could fill up the scoring column. Names like Lubos Barton, David Redmon, Casey Schmidt, Tracy Gipson, Raitis Grafs, Dan Oppland and of course Bryce Drew reside atop the Crusaders' career points and points per game charts. None of them, however, have scored as many points in a single game as Brandon Wood did Friday at Georgia Southern. Wood connected on 13-of-18 from the floor, including three 3-pointers, and 10-of-12 from the foul line to score a Valpo Division I record 39 points, also setting a new Legends Classic single-game scoring mark.

**Finding Offense:** This year's Crusader squad has been filling up the basket in the early going, averaging a league-best 77.1 points per game through their first seven games. After scoring 78 or more points just twice all last season, both against non-Division I competition, Valpe has already dropped at least 78 points five times this year, including three times against D-I opponents.

**Big Individual Efforts:** In the past three seasons combined, Valpo has had 25-point scoring explosions from a player just six times. Through seven games this year, however, the Crusaders have had individuals lighting up the scoreboard, as Valpo has already received five efforts of at least 25 points from three different players. Wood scored 25 at Ball State and 30 at #6/4 North Carolina to go along with his 39-point outburst at GSU, while Brandon McPherson dropped on 25 on IU-South Bend and, most recently, Cory Johnson scored 26 against Arkansas-Fort Smith. Entering this season, the last time the Crusaders had a 25-point scorer in three consecutive games (as Wood and McPherson did in the season's first three games) was Jan. 20-27, 1997, when Bryce Drew scored 34 at Oral Roberts and 38 against Western Illinois before Tony Vilcinskas dropped 28 on Northland.

**Handling the Basketball:** Valpo's success on offense early this year has been in large part due to sharing the basketball and not turning in over. The Crusaders lead the league in assists (17.1/game), assisting on 62.5% of their made baskets, and are averaging just 12.9 turnovers/game. Valpo's assist/turnover ratio of 1.33 also ranks atop the league and ranks 32nd nationally.

.	<b>STATISTICS</b> (as of De	
s,	SCORING	PPG
s'	1. Brandon Wood - Valpo	23.0
r,	2. Todd Brown - WSU	18.8
id	3. James Eayrs - UWM	17.6
ne	4. Zavion Neely - UIC	16.0
0	5. Cory Johnson - Valpo	15.9
ls	REBOUNDING	RPG
	1. Eli Holman - Detroit	10.3
	2. Andy Polka - Loyola	9.8
ne	3. Gordon Hayward - Butler	8.9
ne	4. James Eayrs - UWM	7.9
st	5. Cory Johnson - Valpo	7.1
0	ASSISTS	APG
ıg	1. Courtney Stanley - Loyola	<b>APG</b> 5.8
0	<ol> <li>Courtiley Stanley - Loyola</li> <li>Bryquis Perine - UWGB</li> </ol>	4.5
	3. Ricky Franklin - UWM	3.9
	4. Shelvin Mack - Butler	3.7
0	5. N'Gai Evans - WSU	3.6
s.	5. It Gai Livans W60	5.0
	FIELD GOAL PCT.	FG%
<i>r</i> e	1. Eli Holman - Detroit	.589
ve ed	<ol> <li>Eli Holman - Detroit</li> <li>Cory Cooperwood - WSU</li> </ol>	.589 .553
ve ed is	<ol> <li>Eli Holman - Detroit</li> <li>Cory Cooperwood - WSU</li> <li>Todd Brown - WSU</li> </ol>	.589 .553 .541
ve ed is	<ol> <li>Eli Holman - Detroit</li> <li>Cory Cooperwood - WSU</li> <li>Todd Brown - WSU</li> <li>Aaron Pogue - CSU</li> </ol>	.589 .553 .541 .537
re ed is 25	<ol> <li>Eli Holman - Detroit</li> <li>Cory Cooperwood - WSU</li> <li>Todd Brown - WSU</li> </ol>	.589 .553 .541
re ed is 25 st	<ol> <li>Eli Holman - Detroit</li> <li>Cory Cooperwood - WSU</li> <li>Todd Brown - WSU</li> <li>Aaron Pogue - CSU</li> </ol>	.589 .553 .541 .537
ve is 25 st 1-	<ol> <li>Eli Holman - Detroit</li> <li>Cory Cooperwood - WSU</li> <li>Todd Brown - WSU</li> <li>Aaron Pogue - CSU</li> <li>Cory Johnson - Valpo</li> <li>THREE-POINT PCT.</li> <li>Brandon McPherson - Valpo</li> </ol>	.589 .553 .541 .537 <b>.530</b>
re ed is 25 st 1- id	<ol> <li>Eli Holman - Detroit</li> <li>Cory Cooperwood - WSU</li> <li>Todd Brown - WSU</li> <li>Aaron Pogue - CSU</li> <li>Cory Johnson - Valpo</li> <li>THREE-POINT PCT.</li> <li>Brandon McPherson - Valpo</li> <li>Lonnie Boga - UWM</li> </ol>	.589 .553 .541 .537 .530 <b>3PT%</b> .541 .538
7e is 25 st 1- id 7,	<ol> <li>Eli Holman - Detroit</li> <li>Cory Cooperwood - WSU</li> <li>Todd Brown - WSU</li> <li>Aaron Pogue - CSU</li> <li>Cory Johnson - Valpo</li> <li>THREE-POINT PCT.</li> <li>Brandon McPherson - Valpo</li> <li>Lonnie Boga - UWM Seth Evans - UWGB</li> </ol>	.589 .553 .541 .537 <b>.530</b> <b>3PT%</b> .541 .538 .538
7e is 25 st 1- id 7,	<ol> <li>Eli Holman - Detroit</li> <li>Cory Cooperwood - WSU</li> <li>Todd Brown - WSU</li> <li>Aaron Pogue - CSU</li> <li>Cory Johnson - Valpo</li> <li>THREE-POINT PCT.</li> <li>Brandon McPherson - Valpo</li> <li>Lonnie Boga - UWM Seth Evans - UWGB</li> <li>Bryquis Perine - UWGB</li> </ol>	.589 .553 .541 .537 <b>.530</b> <b>3PT%</b> .538 .538 .538 .529
7e is 25 st 1- id 7,	<ol> <li>Eli Holman - Detroit</li> <li>Cory Cooperwood - WSU</li> <li>Todd Brown - WSU</li> <li>Aaron Pogue - CSU</li> <li>Cory Johnson - Valpo</li> <li>THREE-POINT PCT.</li> <li>Brandon McPherson - Valpo</li> <li>Lonnie Boga - UWM Seth Evans - UWGB</li> </ol>	.589 .553 .541 .537 <b>.530</b> <b>3PT%</b> .541 .538 .538
re ed is 25 st d- id 7,	<ol> <li>Eli Holman - Detroit</li> <li>Cory Cooperwood - WSU</li> <li>Todd Brown - WSU</li> <li>Aaron Pogue - CSU</li> <li>Cory Johnson - Valpo</li> <li>Cory Johnson - Valpo</li> <li>THREE-POINT PCT.</li> <li>Brandon McPherson - Valpo</li> <li>Lonnie Boga - UWM Seth Evans - UWGB</li> <li>Bryquis Perine - UWGB</li> <li>Todd Brown - WSU</li> </ol>	.589 .553 .541 .537 <b>.530</b> <b>3PT%</b> .541 .538 .538 .529 .520
re ed is 25 st d- id 7, en	<ol> <li>Eli Holman - Detroit</li> <li>Cory Cooperwood - WSU</li> <li>Todd Brown - WSU</li> <li>Aaron Pogue - CSU</li> <li>Cory Johnson - Valpo</li> <li>THREE-POINT PCT.</li> <li>Brandon McPherson - Valpo</li> <li>Lonnie Boga - UWM Seth Evans - UWGB</li> <li>Bryquis Perine - UWGB</li> </ol>	.589 .553 .541 .537 <b>.530</b> <b>3PT%</b> .538 .538 .538 .529
n- ve dis 25 st d- id 7, m ar it	<ol> <li>Eli Holman - Detroit</li> <li>Cory Cooperwood - WSU</li> <li>Todd Brown - WSU</li> <li>Aaron Pogue - CSU</li> <li>Cory Johnson - Valpo</li> <li>THREE-POINT PCT.</li> <li>Brandon McPherson - Valpo</li> <li>Lonnie Boga - UWM Seth Evans - UWGB</li> <li>Bryquis Perine - UWGB</li> <li>Todd Brown - WSU</li> <li>FREE THROW PCT.</li> <li>Terrance Hill - Loyola</li> </ol>	.589 .553 .541 .537 .530 3PT% .541 .538 .538 .529 .520 FT%
re edis 25 st 1- d 7, m ar it g	<ol> <li>Eli Holman - Detroit</li> <li>Cory Cooperwood - WSU</li> <li>Todd Brown - WSU</li> <li>Aaron Pogue - CSU</li> <li>Cory Johnson - Valpo</li> <li>THREE-POINT PCT.</li> <li>Brandon McPherson - Valpo</li> <li>Lonnie Boga - UWM Seth Evans - UWGB</li> <li>Bryquis Perine - UWGB</li> <li>Todd Brown - WSU</li> <li>FREE THROW PCT.</li> <li>Terrance Hill - Loyola</li> <li>Norris Cole - CSU</li> </ol>	.589 .553 .541 .537 <b>.530</b> <b>3PT%</b> .541 .538 .541 .538 .529 .520 <b>FT%</b> .889
re dis 25 st d- d 7, n ar it g 1-	<ol> <li>Eli Holman - Detroit</li> <li>Cory Cooperwood - WSU</li> <li>Todd Brown - WSU</li> <li>Aaron Pogue - CSU</li> <li>Cory Johnson - Valpo</li> <li>THREE-POINT PCT.</li> <li>Brandon McPherson - Valpo</li> <li>Lonnie Boga - UWM Seth Evans - UWGB</li> <li>Bryquis Perine - UWGB</li> <li>Todd Brown - WSU</li> <li>FREE THROW PCT.</li> <li>Terrance Hill - Loyola</li> <li>Norris Cole - CSU</li> </ol>	.589 .553 .541 .537 <b>.530</b> <b>3PT%</b> <b>.541</b> .538 .529 .520 <b>FT%</b> .889 .853
re edis 25 st 1- d 7, m ar it g	<ol> <li>Eli Holman - Detroit</li> <li>Cory Cooperwood - WSU</li> <li>Todd Brown - WSU</li> <li>Aaron Pogue - CSU</li> <li>Cory Johnson - Valpo</li> <li>THREE-POINT PCT.</li> <li>Brandon McPherson - Valpo</li> <li>Lonnie Boga - UWM Seth Evans - UWGB</li> <li>Bryquis Perine - UWGB</li> <li>Todd Brown - WSU</li> <li>FREE THROW PCT.</li> <li>Terrance Hill - Loyola</li> <li>Norris Cole - CSU</li> <li>Todd Brown - WSU</li> </ol>	.589 .553 .541 .537 .530 <b>3PT%</b> .538 .538 .529 .520 <b>FT%</b> .889 .853 .833 .826

**HORIZON LEAGUE** 

STATISTICS (as of Dec. 3)


**Looking at the Schedule:** This year's Crusaders will be extremely battletested prior to hitting the heart of Horizon League play. Valpo played its second game of the season at #6/4 North Carolina and followed one week later with a game at #2/2 Michigan State to open Legends Classic play. The opening weekend of Horizon League play sees Valpo play at #23/20 Butler, while four days from now, there's another road game at #4/6 Purdue. In all, of the Crusaders' first 13 games, eight are true road games with a pair of neutral-site contests as well.

**Tri-Captains:** Head coach Homer Drew has appointed a trio of Crusaders to serve as captains for the 2009-2010 season. Fifth-year senior Brandon McPherson, redshirt-junior Cory Johnson and junior Howard Little will represent the Crusaders in that capacity this year. For McPherson, it is the fourth straight season he has been tabbed a captain.

## HEAD COACH HOMER DREW

Dr. Homer Drew has built a championship legacy at Valpo and developed a program considered by many to be among the best at the NCAA Division I mid-major level. One of the longest-tenured head coaches in the country, the 2009-2010 season marks the seventh season in Drew's second stint at the helm of the Crusader program, and 21st season at Valpo overall.

Drew ranks seventh among active Division I head coaches in career victories with 602 wins; a number which places him 32nd all-time among coaches with at least 10 years of Division I coaching experience. Drew surpassed the 600-win milestone for his career during the 2008-09 campaign with a 71-47 victory over Loyola on Feb. 13, 2009. He also coached his 1,000th game overall as a head coach in Valpo's Horizon League Championship matchup with Wright State last year.



## CRUSADER GAME NOTES Valparaiso at #23/20 Butler Saturday, December 5, 2009 - 6 p.m. CST

Men's Basketball Contact: Aaron Leavitt Aaron.Leavitt@valpo.edu 219.464.6953 (phone) \* 219.464.5762 (fax) 1009 Union Street \* Valparaiso, IN \* 46383 www.valpoathletics.com

## CRUSADER ALL-TIME LEADERS POINTS

	NAME	YEARS	POINTS
1.	Bryce Drew	1994-98	2,142
2.	Tracy Gipson	1989-93	1,785
3.	Dan Oppland	2002-06	1,780
4.	Lubos Barton	1998-02	1,675
5.	Raitis Grafs	1999-03	1,621
6.	Bruce Lindner	1967-70	1,539
7.	Dick Jones	1965-68	1,520
8.	Harry Bell	1984-88	1,508
9.	David Redmon	1992-95	1,470
10.	Jim Ford	1985-89	1,436
11.	John Wolfenberg	1970-73	1,430
12.	Jeff Simmons	1978-82	1,395
13.	Mike Jones	1986-90	1,378
14.	Milo Stovall	1998-02	1,345
15.	Chuck Kriston	1960-63	1,287
16.	Darryl Ashby	1974-78	1,247
17.	Lance Barker	1991-95	1,196
18.	Scott Anselm	1985-89	1,195
19.	Vern Curtis	1964-67	1,190
20.	Urule Igbavboa	2005-pres.	1,182

## REBOUNDS

	NAME	YEARS	BOARDS
1.	Chris Ensminger	1992-96	910
2.	Raitis Grafs	1999-03	841
3.	Dan Oppland	2002-06	782
4.	Lubos Barton	1998-02	753
5.	Urule Igbavboa	2005-09	706
6.	Joaquim Gomes	2000-04	704
7.	John Wolfenberg	1970-73	702
8.	Jeff Simmons	1978-82	681
9.	Darryl Ashby	1974-78	662
10.	Harry Bell	1984-88	647
11.	Jim Ford	1985-89	641
12.	Ken Rakow	1964-67	622
13.	Wally Schultz	1970-73	584
14.	Bill Jenkins	1994-98	574
15.	Zoran Viskovic	1996-99	551
16.	Joel Oberman	1971-75	546
	Jon Robisch	1961-64	546
18.	Jim Stueve	1982-86	545
19.	Donald Bielke	1951-53	521
	Max Kipfer	1975-79	521
	STE	ALS	
	NAME	YEARS	STEALS
1.	Lubos Barton	1998-02	190
2.	Bryce Drew	1994-98	186
3.	Ali Berdiel	2001-06	176
4.	Scott Anselm	1985-89	174
5.	Milo Stovall	1998-02	165
6.	John McIlvain	1980-84	157
7.	Jamie Sykes	1993-98	150
8.	Raitis Grafs	1999-03	142

1989-93

2005-pres.

138

130

Tracy Gipson

10. Jake Diebler

9

**BWood Gets Buckets:** Redshirt sophomore guard Brandon Wood has quickly etched his name among the most talented scorers to wear a Valpo uniform. Wood broke the Crusaders' Division I single-game scoring record on Friday evening, scoring 39 points in a winning effort over Georgia Southern. He went on to earn Legends Classic Statesboro Subregional All-Tournament accolades after averaging 23.3 points and 6.7 rebounds per game while shooting 60% over the three games. On the season, Wood leads all Horizon League players with 23.0 PPG, which ranks 15th nationally, and has increased his average to 27.4 PPG against Division I opposition.

Joining an Elite Group: Wood's 39-point effort at GSU was his second 30+ point output of the year, joining a 30-point show at North Carolina. The sophomore is just the third Crusader in the last 15 years to score 30 or more points multiple times in his career, joining Bryce Drew (5x) and Dan Oppland (2x), and needed just five games into his Crusader career to accomplish the feat.

**Johnson Keeps Producing:** Redshirt junior Cory Johnson posted the top scoring output of his career Sunday in Valpo's win over Arkansas-Fort Smith, hitting 12-of-16 attempts from the floor for 26 points. Johnson, who averaged 17.0 points and 7.3 rebounds per game on the weekend, has reached double figures in six of Valpo's seven games this season and currently ranks fifth in the Horizon League in scoring (15.9 PPG), rebounding (7.1 RPG) and field goal percentage (.530).

**McPherson Connects From Downtown:** Fifth year senior Brandon McPherson has always been among the Crusaders' most potent threats from behind the 3-point line, but has been closer to unconscious than normal from deep this year, hitting 20-of-37 from behind the arc. His 3-point percentage of .541 leads the Horizon League and ranks 16th nationally, and is a large reason for his average of 14.1 PPG this year. McPherson, who also ranks among the league's top free throw shooters with an .826 mark from the charity stripe, has also done a tremendous job handling the ball as the Crusaders' point guard, carrying a 1.60 assist/turnover ratio into Saturday's action.

Young Guards Handling the Pressure: McPherson isn't the only Valpo guard to boast a stellar assist/turnover ratio at this point in the season, however. A trio of Crusader freshmen guards all have standout numbers in the category as well. Ryan Broekhoff has tallied eight assists vs. just three turnovers, while Tommy Kurth has also handed out eight assists while committing just one turnover. Matt Kenney has racked up 19 assists against just five turnovers this year, highlighted by a seven-assist, zero-turnover performance against Ark-Fort Smith on Sunday.

Quickly: Broekhoff (14 at GSU) and Kenney (11 vs. Troy) both hit double digits in scoring for the first time in their respective careers last weekend ... only Johnson and Wood have started all seven games this year for Valpo ... Howard Little scored ten Sunday against Ark.-Fort Smith, his third double-figure effort of the year ... Johnson, Kenney, Little, McPherson and Wood played together for 12:32 on Sunday, the most any five-man lineup has played together in a single game all season ... the 12:32 includes a stretch of 8:03 without a sub in the second half ... Valpo announced Wednesday that Erik Buggs would sit out the remainder of the season in anticipation of applying for a Medical Hardship Waiver after the season's conclusion.

## CRUSADER ALL-TIME LEADERS ASSISTS


	NAME	YEARS	ASTS
1.	Bryce Drew	1994-98	626
2.	John McIlvain	1980-84	582
3.	Ali Berdiel	2001-06	507
4.	Jarryd Loyd	2004-08	405
5.	Todd Smith	1985-89	368
6.	Scott Anselm	1985-89	360
	Lubos Barton	1998-02	360
8.	Jamie Sykes	1993-98	359
9.	Rob Cavanaugh	1990-94	329
10.	Tracy Gipson	1989-93	316
11.	Milo Stovall	1998-02	295
12.	Jared Nuness	1997-02	290
13.	Tim Hostetler	1974-78	284
14.	Greg Tonagel	1998-04	280
15.	Ron Howard	2003-06	247
16.	Brandon McPherson	2005-pres.	239
17.	Jake Diebler	2005-09	225
18.	Mike Jones	1986-90	217
19.	Darryl Ashby	1974-78	201
20.	Randy Okrzesik	1980-82	200

## FIELD GOAL PCT.

		1 L/HO	10/0
1.	Zoran Viskovic	1996-99	59.5%
2.	Ivan Vujic	1998-00	56.3%
3.	Raitis Grafs	1999-03	55.7%
4.	Urule Igbavboa	2005-pres.	53.6%
5.	Chris Ensminger	1992-96	52.3%
6.	Morris Smith*	1979-81	52.2%
7.	Dan Oppland	2002-06	51.7%
8.	Jeff Simmons	1978-82	51.5%
9.	Bill Jenkins	1994-98	50.4%
10.	Anthony Allison	1994-96	50.1%
	Minimum 500 f	ield goal attempt.	s
*.	- Failed to meet min. at	tempts require	ment, bu

retains position when given minimum

Т	HREE-PC	NINT E	PCT.
ľ	NAME	YEARS	3PT%
1.	Samuel Haanpää	2006-08	44.5%
2.	Bryce Drew	1994-98	43.5%
	Shawn Huff	2004-08	43.5%
4.	Lance Barker	1991-95	42.8%
5.	Seth Colclasure	2002-06	42.6%
6.	Brandon McPherson	2005-pres.	42.5%
7.	Rob Cavanaugh	1990-94	42.3%
8.	Casey Schmidt	1992-94	41.0%
9.	Mike Jones	1986-90	40.9%
10.	Scott Anselm	1985-89	39.1%
	Minimum 150	career attempts	



## CRUSADER GAME NOTES Valparaiso at #23/20 Butler

## Saturday, December 5, 2009 - 6 p.m. CST

Men's Basketball Contact: Aaron Leavitt Aaron.Leavitt@valpo.edu 219.464.6953 (phone) \* 219.464.5762 (fax) 1009 Union Street \* Valparaiso, IN \* 46383 www.valpoathletics.com

TEAM COMPARISON VALPO BUTLER 3-4 Record 5-2 **Points Scored** 77.1 67.7 Points Allowed 80.7 61.9 First Half Pts. 35.0 32.9 vs. Troy Second Half Pts. 42.1 34.8 **FG**% 45.7% 40.6% 50.0% Opp. FG% 43.4% 3-pt. % 36.8% 31.1% *Opp. 3-pt. %* 41.3% 33.3% Free Throw % 72.7% 69.9% Total Rebounds 31.4 32.1 Offensive Rebs. 10.7 9.9 +0.3Reb. Margin -4.6 Assists 17.1 11.4 **Turnovers** 12.9 13.4 **TO** Forced 15.4 15.6 9.1 Steals 8.1 1.9 Blocks 1.6 20.6 19.3 Fouls Home Attendance 2,468 6,713

#### **GAME-BY-GAME** DATE SCORE W/L FG-FGA PCT 3FG-FGA PCT **OPPONENT** FT-FTA PCT REB ASST то at Ball State 11/1388-78 27-63 .429 7-22 .318 17-24 .708 29 9 L 18 at #6/4 UNC 11/15 88-77 L 29-67 .433 12-27 .444 7-10 .700 23 14 9 IU-South Bend 11/19 78-56 W 26-51 .510 7-19 .368 19-29 .655 38 13 19 at #2/2 Mich. St. 11/22 90-60 L 21-64 .328 4-23 .174 14-21 .667 31 12 9 at Georgia Southern 11/27 97-89 W 31-55 .564 9-17 .529 26-32 .813 19 34 23 11/2880-64 L 23-60 .383 9-27 .333 9-13 .692 31 16 14 vs. Ark.-Fort Smith 11/29 35-60 .583 8-17 .571 86-74 W .471 8-14 34 24 11

## 2009-10 TEAM MILESTONES


Most points	97, at Georgia Southern
Fewest points	60, at Michigan St.
Most points allowed	90, at Michigan St.
Fewest points allowed	56, IUSB
Highest FG percentage	.583, vs. ArkFort Smith
Lowest FG percentage	.328, at Michigan St.
Highest opponent FG percentage	.578, at Ball St.
Lowest opponent FG percentage	.375, IUSB
Most three-pointers made	12, at UNC
Most three-pointers attempted	27, twice
Most three-point makes allowed	11, vs. ArkFort Smith
Fewest three-point makes allowed	4, at Ball St.
Most free throws made	26, at Georgia Southern
Most free throws attempted	32, at Georgia Southern
Most free throw makes allowed	32, at Ball St.
Fewest free throw makes allowed	9, IUSB
Most rebounds	38, IUSB
Most offensive rebounds	15, at Michigan St.
Fewest rebounds	23, at UNC
Most rebounds allowed	45, at Michigan St.
Fewest rebounds allowed	27, twice
Most assists	24, vs. ArkFort Smith
Fewest assists	12, at Michigan St.
Most turnovers	19, twice
Fewest turnovers	9, three times
Most turnovers forced	20, at Georgia Southern
Fewest opponent turnovers	13, at Michigan St.
Most fouls	30, at Ball St.
Fewest fouls	14, IUSB

## 2009-10 INDIVIDUAL MILESTONES

Most points, game	39, Wood at Georgia Southern
Most points, half	21, Wood at Georgia Southern (1st)
Highest FG% (min. 5 att.)	.778, McPherson IUSB
Highest 3PT% (min. 3 att.)	.833, McPherson IUSB
Highest FT% (min. 4 att.)	1.000, twice (M.R. Rogers at Ga. Southern)
Most rebounds	12, Johnson IUSB
Most assists	7, Kenney vs. ArkFort Smith
Most turnovers	5, Buggs IUSB
Most steals	4, Little at Georgia Southern
Most blocks	3, Johnson vs. ArkFort Smith
Most minutes played	36, Wood at Georgia Southern

## VAL PO'S RECORD WHEN

Shooting better than opp.	3-0
Shooting worse than opp.	0-4
Leading at halftime	2-0
Trailing at halftime	1-4
Outrebounding opp.	2-0
Outrebounded by opp.	1-4
Scoring 75+ points	3-2
Scoring 70-74 points	
Scoring 60-69 points	0-2
Scoring less than 60	
Committing more TOs	3-1
Committing fewer TOs	0-3
Game decided by 5 or less pts.	
Game decided by 6-10 pts.	1-1
Game decided by 11-15 pts.	1-1
Game decided by 15+ pts.	1-2
Making more threes than opp.	1-2



## **MICHAEL ROGERS**

#### Season Highs

Points 9. vs. Ark.-Fort Smith (11/29/09) Rebounds 6, IUSB (11/19/09) Assists 2, at North Carolina (11/15/09) FG Made 4, vs. Ark.-Fort Smith (11/29/09) 3Pt Made 1, three times (M.R. 11/29/09) FT Made 4, at Georgia Southern (11/27/09)

## **CORY JOHNSON**

#### Season Highs

26, vs. Ark.-Fort Smith (11/29/09) Points 12, IUSB (11/19/09) Rebounds 4 at North Carolina (11/15/09) Assists FG Made 12, vs. Ark.-Fort Smith (11/29/09) 3Pt Made None FT Made 6, at Georgia Southern (11/27/09)

Career Highs (at Valpo) 26, vs. Ark.-Fort Smith (11/29/09) Points 12, IUSB (11/19/09) Rebounds 4 at North Carolina (11/15/09) Assists FG Made 12, vs. Ark.-Fort Smith (11/29/09) 3Pt Made None FT Made 6, at Georgia Southern (11/27/09)

Jr. G 6-6 215 lbs.

23. Marian (11/15/08)

15, Wright St. (1/10/09)

6, Green Bay (1/24/09)

11, Marian (11/15/08)

5, Wright St. (3/1/08)

25, IUSB (11/19/09)

6, twice (M.R. 2/1/07)

9, Marquette (11/27/06)

8, at Evansville (12/5/06)

5, three times (M.R. 11/19/09)

**Career Highs** 

Fr. G 6-1 175 lbs.

3, twice (M.R. 11/19/09)

2, vs. Troy (11/28/09)

5, at Ball St. (11/13/09)

1, twice (M.R. 11/19/09)

4, four times (M.R. 11/27/09)

R-Jr. F 6-7 225 lbs.

Career Highs

#### BRANDON MCPHERSON R-Sr. G 6-1 210 lbs. Season Highs Career Highs

Points

Assists

Rebounds

FG Made

3Pt Made

FT Made

Points

Assists

Rebounds

FG Made

3Pt Made

FT Made

Points

Assists

Rebounds

FG Made

3Pt Made

Points

Assists

FG Made

3Pt Made

FT Made

Rebounds

Season	щ	gn
	25,	IU

Poi

Rel

Ass

FG

3Pt

FΊ

25, IUSB (11/19/09)
3, twice (M.R. 11/27/09)
6, twice (M.R. 11/27/09)
7, twice (M.R. 11/19/09)
5, IUSB (11/19/09)
6, twice (M.R. 11/19/09)

## **HOWARD LITTLE**

## Season Highs

Points	11, IUSB (11/19/09)
Rebounds	6, at Michigan St. (11/22/09)
Assists	4, at Georgia Southern (11/27/09)
FG Made	5, IUSB (11/19/09)
3Pt Made	2, twice (M.R. 11/29/09)
FT Made	2, twice (M.R. 11/29/09)

## 2**0** томмү кигтн

Season Highs
--------------

Points	3, twice (M.R. 11/19/09)	Points
Rebounds	2, vs. Troy (11/28/09)	Rebounds
Assists	5, at Ball St. (11/13/09)	Assists
FG Made	1, twice (M.R. 11/19/09)	FG Made
3Pt Made	1, twice (M.R. 11/19/09)	3Pt Made
FT Made	None	FT Made

## **BRANDON WOOD**

### Season Highs

Points 39, at Georgia Southern (11/27/09) Rebounds 9, at Georgia Southern (11/27/09) Assists 3, twice (M.R. 11/29/09) FG Made 13, at Georgia Southern (11/27/09) 3Pt Made 6, at North Carolina (11/15/09) FT Made 10, at Georgia Southern (11/27/09)

## 42 MILOS MILOSEVIC

#### Season Highs

	0
Points	4, vs. Troy (11/28/09)
Rebounds	3, vs. Troy (11/28/09)
Assists	2, IUSB (11/19/09)
FG Made	2, vs. Troy (11/28/09)
3Pt Made	None
FT Made	1, at Georgia Southern (11/27/09)

#### 1, twice (M.R. 11/19/09) None

## R-So. G 6-2 190 lbs. Career Highs (at Valpo)

Points Rebounds Assists FG Made 3Pt Made FT Made

Career Highs

FT Made 1, at Georgia Southern (11/27/09)

## **45 RYAN BROEKHOFF**

Season Highs

#### Season Highs

Points 14, at Georgia Southern (11/27/09) Rebounds 5, at Georgia Southern (11/27/09) Assists 3, at Georgia Southern (11/27/09) FG Made 5, at Georgia Southern (11/27/09) 3Pt Made 3, at Georgia Southern (11/27/09) FT Made 2, at North Carolina (11/15/09)

3Pt Made None FT Made None So. F 6-9 215 lbs. Career Highs 16, Marian (11/15/08) Points

Career Highs

Fr. C 7-1 220 lbs.

None

None

None

None

3, vs. Troy (11/28/09)	Rebounds	7, twice (M.R. 2/18/09)
4, at North Carolina (11/15/09)	Assists	4, twice (M.R. 11/15/09)
3, vs. Troy (11/28/09)	FG Made	8, Marian (11/15/08)
None	3Pt Made	1, three times (M.R. 2/7/09)
None	FT Made	3, twice (M.R. 2/21/09)

11 NIO	CK SHELTON	Sc	o. G 5-11 150 lbs.	
Season Highs		Career Highs		
Points Rebounds	2, at Michigan St. (11/22/09) None	Points Rebounds	2, twice (M.R. 11/22/09) 1, five times (M.R. 1/15/09)	
Assists	None	Assists	None	
FG Made 3Pt Made FT Made	1, at Michigan St. (11/22/09) None None	FG Made 3Pt Made FT Made	1, at Michigan St. (11/22/09) None 2, Detroit (1/8/09)	

CRUSADER GAME NOTES Valparaiso at #23/20 Butler Saturday, December 5, 2009 - 6 p.m. CST Men's Basketball Contact: Aaron Leavitt Aaron.Leavitt@valpo.edu

> 219.464.6953 (phone) \* 219.464.5762 (fax) 1009 Union Street \* Valparaiso, IN \* 46383 www.valpoathletics.com

> > None

None

None

None

None

None

6, vs. Troy (11/28/09)

Points

Rebounds

FG Made

Assists

## **15 ERIK BUGGS**

**3** HRVOJE VUCIC

Points

Rebounds

FG Made

3Pt Made

FT Made

Points

Assists

Rebounds

FG Made

3Pt Made

FT Made

Assists

Season Highs

**CAMERON WITT** 

Season Highs

## ason Highs 5, IUSB (11/19/09)

s. Ark.-Fort Smith (11/29/09) 4, vs. Troy (11/28/09) three times (M.R. 11/29/09) s. Ark.-Fort Smith (11/29/09) 3, IUSB (11/19/09)

Career Highs 16, vs. San Diego (11/21/08) Points Rebounds Assists FG Made 3Pt Made FT Made

7. Milwaukee (1/22/09) 8. at UCF (12/22/08) 6, three times (M.R. 1/22/09) 3, vs. San Diego (11/21/08) 4. UCF (11/18/08)

Fr. G 6-3 205 lbs.

**Career Highs** 

So. G 5-10 155 lbs.

## 23 MATT KENNEY

### Season Highs

Points	11, vs. Troy (11/28/09)
Rebounds	3, twice (M.R. 11/29/09)
Assists	7, vs. ArkFort Smith (11/29/09)
FG Made	3, twice (M.R. 11/28/09)
3Pt Made	3, vs. Troy (11/28/09)
FT Made	2, three times (M.R. 11/28/09)

**CHRIS HALVORSEN** 

2, at Michigan State (11/22/09)

2, IUSB (11/19/09)

1, IUSB (11/19/09)

None

2, vs. Troy (11/28/09)

1, vs. Troy (11/28/09)

#### Points 11, vs. Troy (11/28/09) Rebounds 3, twice (M.R. 11/29/09) Assists 7, vs. Ark.-Fort Smith (11/29/09) FG Made

Points

Assists

Rebounds

FG Made

3Pt Made

FT Made

3, twice (M.R. 11/28/09) 3Pt Made 3, vs. Troy (11/28/09) 2, three times (M.R. 11/28/09) FT Made

## Fr. F 6-8 190 lbs.

Career Highs
2, IUSB (11/19/09)
2, at Michigan State (11/22/09)
2, vs. Troy (11/28/09)
1, IUSB (11/19/09)
None
1, vs. Troy (11/28/09)

### Fr. G 6-6 185 lbs. Career Highs

Points 14, at Georgia Southern (11/27/09) Rebounds 5, at Georgia Southern (11/27/09) Assists 3, at Georgia Southern (11/27/09) FG Made 5, at Georgia Southern (11/27/09) 3Pt Made 3, at Georgia Southern (11/27/09) FT Made 2, at North Carolina (11/15/09)

39, at Georgia Southern (11/27/09)	
9, at Georgia Southern (11/27/09)	
3, twice (M.R. 11/29/09)	
13, at Georgia Southern (11/27/09)	
6, at North Carolina (11/15/09)	
10, at Georgia Southern (11/27/09)	

So. F 6-7 235 lbs.

4, vs. Troy (11/28/09)

3, vs. Troy (11/28/09)

2, vs. Troy (11/28/09)

2. IUSB (11/19/09)

None

Career Highs		Se
28, Green Bay (1/24/09)	Points	
14, vs. Iona (11/22/08)	Rebounds	3, vs
4, five times (M.R. 11/27/09)	Assists	
9, Green Bay (1/24/09)	FG Made	1,
6, Green Bay (1/24/09)	3Pt Made	1, vs.
6, Akron (2/21/09)	FT Made	

33

Points

Assists

Rebounds

FG Made

3Pt Made

FT Made

## 8, twice (M.R. 12/23/06) Jr. G 6-3 205 lbs.

# 2009-2010 Valparaiso Men's Basketball Valparaiso Combined Team Statistics (as of Nov 30, 2009) All games

RECORD:	OVERALL	HOME	AWAY	NEUTRAL
ALL GAMES	3-4	1-0	1-3	1-1
CONFERENCE	0-0	0-0	0-0	0-0
NON-CONFERENCE	3-4	1-0	1-3	1-1

					Total		3-Poi	nt	F-Thro	w	l	Rebou	nds									
##	Player	gp-gs	min	avg	fg-fga	fg%	3fg-fga	3fg%	ft-fta	ft%	off	def	tot	avg	pf	dq	а	to	blk	stl	pts	avg
32	WOOD, Brandon	7-7	217	31.0	56-110	.509	17-43	.395	32-41	.780	9	22	31	4.4	13	0	8	16	1	10	161	23.0
04	JOHNSON, Cory	7-7	201	28.7	44-83	.530	0-3	.000	23-40	.575	24	26	50	7.1	17	1	10	14	6	6	111	15.9
10	McPHERSON, Brando	7-6	200	28.6	30-64	.469	20-37	.541	19-23	.826	2	12	14	2.0	20	0	24	15	0	6	99	14.1
14	LITTLE, Howard	7-4	159	22.7	17-41	.415	4-12	.333	5-8	.625	12	16	28	4.0	18	1	12	6	2	15	43	6.1
45	BROEKHOFF, Ryan	7-4	92	13.1	11-27	.407	6-16	.375	3-4	.750	4	8	12	1.7	5	0	8	3	1	3	31	4.4
01	ROGERS, Michael	7-3	112	16.0	10-26	.385	3-15	.200	7-8	.875	5	10	15	2.1	3	0	5	8	0	7	30	4.3
23	KENNEY, Matt	7-3	136	19.4	8-23	.348	3-13	.231	6-8	.750	4	9	13	1.9	10	0	19	5	0	7	25	3.6
15	BUGGS, Erik	6-1	80	13.3	3-5	.600	1-3	.333	3-4	.750	0	7	7	1.2	15	2	13	10	0	4	10	1.7
42	MILOSEVIC, Milos	6-0	48	8.0	4-10	.400	0-1	.000	1-2	.500	1	7	8	1.3	9	0	3	1	1	0	9	1.5
05	WITT, Cameron	7-0	68	9.7	5-19	.263	0-1	.000	0-0	.000	0	6	6	0.9	22	1	8	7	1	1	10	1.4
20	KURTH, Tommy	6-0	69	11.5	2-9	.222	2-8	.250	0-2	.000	0	5	5	0.8	9	0	8	1	1	5	6	1.0
33	HALVORSEN, Chris	4-0	15	3.8	1-2	.500	0-0	.000	1-3	.333	1	1	2	0.5	3	0	2	1	0	0	3	0.8
11	SHELTON, Nick	3-0	3	1.0	1-1	1.000	0-0	.000	0-0	.000	0	0	0	0.0	0	0	0	0	0	0	2	0.7
	Team										13	16	29					3				
	Total	7	1400		192-420	.457	56-152	.368	100-143	.699	75	145	220	31.4	144	5	120	90	13	64	540	77.1
	Opponents	7	1400		194-388	.500	50-121	.413	127-188	.676	76	176	252	36.0	127	-	110	108	30	48	565	80.7

TEAM STATISTICS			VALPO	OPP
SCORING			540	565
Points per game			77.1	80.7
Scoring margin			-3.6	-
FIELD GOALS-ATT			192-420	194-388
Field goal pct			.457	.500
3 POINT FG-ATT			56-152	50-121
3-point FG pct			.368	.413
3-pt FG made per gam	е		8.0	7.1
FREE THROWS-ATT			100-143	127-188
Free throw pct			.699	.676
F-Throws made per ga	me		14.3	18.1
REBOUNDS			220	252
Rebounds per game			31.4	36.0
Rebounding margin			-4.6	-
ASSISTS			120	110
Assists per game			17.1	15.7
TURNOVERS			90	108
Turnovers per game			12.9	15.4
Turnover margin			+2.6	-
Assist/turnover ratio			1.3	1.0
STEALS			64	48
Steals per game			9.1	6.9
BLOCKS			13	30
Blocks per game			1.9	4.3
ATTENDANCE			2468	38703
Home games-Avg/Gan	ne		1-2468	4-9385
Neutral site-Avg/Game			-	2-581
Score by Periods	1st	2nd	Totals	
Valparaiso	245	295	540	
Opponents	275	290	565	

	Date	Opponent		Score	Att.
	11/13/09	at Ball State	L	78-88	4175
	11/15/09	at #6/4 North Carolina	L	77-88	17020
	11/19/09	IU-SOUTH BEND	W	78-56	2468
!	11/22/09	at #2/2 Michigan State	L	60-90	14759
!	11/27/09	at Georgia Southern	W	97-89	1587
	11/28/09	vs Troy	L	64-80	598
	11/29/09	vs Arkansas-Fort Smith	W	86-74	564

\* - Conference game

## Official Basketball Box Score -- Game Totals -- Final Statistics Arkansas-Fort Smith vs Valparaiso 11/29/09 1 p.m. at Statesboro, Ga. (Hanner Fieldhouse)

## Arkansas-Fort Smith 74 • 1-6

			Total	3-Ptr		Re	boun	ds							
##	Player		FG-FGA	FG-FGA	FT-FTA	Off	Def	Tot	PF	TP	Α	ТО	Blk	Stl	Min
05	SIMMONS, Josh	f	4-12	3-10	4-4	1	4	5	4	15	2	3	0	0	30
33	JEFFS, Chad	f	1-4	0-0	0-0	0	1	1	3	2	0	1	1	1	30
31	NEVILLE, Dean	C	2-6	0-1	0-0	0	1	1	0	4	0	2	1	1	17
01	McHENRY, Aaron	g	7-12	3-5	6-10	0	4	4	3	23	3	3	0	3	40-
04	ISADORE, Willie	g	2-2	1-1	0-0	0	2	2	0	5	0	3	0	1	28
10	CLARK, Grant		4-4	3-3	1-3	0	1	1	1	12	0	0	0	0	20
34	PHARIS, Michael		1-2	1-2	0-0	0	1	1	1	3	0	0	0	0	7
42	WILLIAMS, Chris		3-9	0-0	4-7	2	3	5	3	10	2	1	0	0	28
	Team					5	2	7				1			
	Totals		24-51	11-22	15-24	8	19	27	15	74	7	14	2	6	200
	FG % 1st Half: 14-26 FG % 1st Half: 5-8 FT % 1st Half: 5-9	62.5% 2	nd half: 6	)-25 40.0 -14 42.9 )-15 66.7	9% Gar	me:	24-51 11-22 15-24	5	7.1% 0.0% 2.5%						Deadball Rebounds 3

## Valparaiso 86 • 3-4

			Total	3-Ptr		Rel	ooun	ds							
##	Player		FG-FGA	FG-FGA	FT-FTA	Off	Def	Tot	PF	TP	Α	то	Blk	Stl	Min
04	JOHNSON, Cory	f	12-16	0-0	2-5	4	5	9	2	26	2	3	3	0	34
15	BUGGS, Erik	g	1-1	1-1	0-0	0	3	3	5	3	3	1	0	1	16
23	KENNEY, Matt	g	1-3	0-2	0-1	0	3	3	2	2	7	0	0	2	25
32	WOOD, Brandon	g	5-8	0-2	2-4	1	6	7	2	12	3	1	0	2	34
45	BROEKHOFF, Ryan	g	1-5	0-1	0-0	1	0	1	0	2	1	0	0	0	6
01	ROGERS, Michael		4-4	1-1	0-0	0	1	1	1	9	1	1	0	0	14
05	WITT, Cameron		1-2	0-0	0-0	0	0	0	1	2	0	0	0	0	2
10	McPHERSON, Brandon		6-12	4-8	2-2	0	2	2	2	18	4	2	0	1	31
14	LITTLE, Howard		3-7	2-2	2-2	3	2	5	4	10	3	1	0	2	30
42	MILOSEVIC, Milos		1-2	0-0	0-0	0	1	1	2	2	0	1	0	0	8
	Team					0	2	2				1			
	Totals		35-60	8-17	8-14	9	25	34	21	86	24	11	3	8	200
3	FG % 1st Half: 17-32 53.1% FG % 1st Half: 4-9 44.4% FT % 1st Half: 5-6 83.3%	2n	id half: 4	-28 64.3 -8 50.0 -8 37.9	0% Gar	ne:	35-60 8-17 8-14	4	8.3% 7.1% 7.1%						Deadball Rebounds 3

Officials: Chuck Jones, Mike Nance, Tony Henderson Technical fouls: Arkansas-Fort Smith-TEAM. Valparaiso-None. Attendance: 564

Score by periods	1st	2nd	Total
Arkansas-Fort Smith	38	36	74
Valparaiso	43	43	86

Last FG - AFS 2nd-01:24, VALPO 2nd-00:45. Largest lead - AFS by 7 1st-16:25, VALPO by 19 2nd-06:22.

	In	Off	2nd	Fast	
Points	Paint	T/O	Chance	Break	Bench
AFS	16	14	8	2	25
VALPO	46	22	7	4	41

Score tied - 3 times. Lead changed - 5 times.

## Official Basketball Box Score -- Game Totals -- Final Statistics Valparaiso vs Troy 11/28/09 3 p.m. at Statesboro, Ga. (Hanner Fieldhouse)

## Valparaiso 64 • 2-4

			Total	3-Ptr		Re	boun	ds							
##	Player		FG-FGA	FG-FGA	FT-FTA	Off	Def	Tot	PF	TP	Α	то	Blk	Stl	Min
04	JOHNSON, Cory	f	4-10	0-0	3-4	5	3	8	1	11	0	1	1	0	23
10	McPHERSON, Brandon	g	2-5	2-5	0-0	0	1	1	1	6	3	2	0	1	20
23	KENNEY, Matt	g	3-5	3-5	2-2	0	0	0	1	11	2	2	0	0	23
32	WOOD, Brandon	g	6-14	4-9	3-4	2	2	4	2	19	0	1	0	0	29
45	BROEKHOFF, Ryan	g	1-4	0-1	0-0	2	0	2	1	2	1	0	0	0	13
01	ROGERS, Michael		0-2	0-2	0-0	0	0	0	0	0	0	1	0	3	10
05	WITT, Cameron		3-6	0-0	0-0	0	3	3	5	6	2	3	0	0	14
11	SHELTON, Nick		0-0	0-0	0-0	0	0	0	0	0	0	0	0	0	1
14	LITTLE, Howard		1-6	0-2	0-0	0	2	2	0	2	0	1	0	1	13
15	BUGGS, Erik		1-2	0-1	0-0	0	2	2	1	2	4	1	0	0	19
20	KURTH, Tommy		0-3	0-2	0-0	0	2	2	1	0	2	0	0	2	14
33	HALVORSEN, Chris		0-0	0-0	1-3	0	0	0	0	1	2	1	0	0	8
42	MILOSEVIC, Milos		2-3	0-0	0-0	0	3	3	2	4	0	0	0	0	13
	Team					4	0	4				1			
	Totals		23-60	9-27	9-13	13	18	31	15	64	16	14	1	7	200
3	FG % 1st Half: 11-35 31.4% FG % 1st Half: 2-14 14.3% FT % 1st Half: 4-6 66.7%	2r	nd half: 7	2-25 48.0 -13 53.8 5-7 71.4	3% Gai	me:	23-60 9-27 9-13	3	8.3% 3.3% 9.2%					-	Deadball ebounds 1

## Troy 80 • 4-2

			Total	3-Ptr		Re	boun	ds							
##	Player		FG-FGA	FG-FGA	FT-FTA	Off	Def	Tot	PF	TP	Α	то	Blk	Stl	Min
20	JONES, Antywan	f	5-6	2-2	2-3	3	4	7	0	14	0	1	2	0	23
35	COLEMAN, Yamene	С	5-7	0-0	2-2	2	6	8	4	12	0	3	0	0	22
14	HAZZARD, Brandon	g	4-11	2-6	2-3	0	0	0	1	12	1	3	0	2	28
24	VOGLER, Michael	g	2-6	0-0	4-4	1	3	4	3	8	8	4	0	3	28
33	DELK, Richard	g	5-10	2-5	2-2	0	4	4	1	14	0	1	0	0	28
02	TAYLOR, Vernon		3-6	0-1	3-4	1	1	2	1	9	1	0	0	1	20
03	PATSATSIA, Levan		1-4	0-1	0-0	0	2	2	1	2	0	0	0	1	16
21	TOOMBS, Bernard		2-3	0-0	2-3	1	3	4	3	6	0	1	0	1	20
25	MACON, Trayce		1-1	1-1	0-0	0	1	1	0	3	1	1	0	0	12
30	GREENWOOD, Kyle		0-1	0-0	0-0	0	1	1	0	0	0	0	0	0	3
	Team					1	2	3				1			
	Totals		28-55	7-16	17-21	9	27	36	14	80	11	15	2	8	200
	FG % 1st Half: 14-26 53.8% FG % 1st Half: 5-11 45.5% FT % 1st Half: 6-7 85.7%	2r	d half: 2	-29 48.3 -5 40.0 -14 78.6	0% Gar	ne:	28-55 7-16 17-21	4	0.9% 3.8% 1.0%						Deadball ebounds 4

Officials: Mike Nance, James Robert, Mickey Cunningham Technical fouls: Valparaiso-None. Troy-None. Attendance: 598

Score by periods	1st	2nd	Total
Valparaiso	28	36	64
Troy	39	41	80

In Off 2nd Fast Points Paint T/O Chance Break Bench VALPO 24 14 12 2 15 TROY 34 18 14 2 20

Last FG - VALPO 2nd-00:05, TROY 2nd-03:31. Largest lead - VALPO None, TROY by 25 2nd-09:39. Score tied - 0 times. Lead changed - 0 times.

## Official Basketball Box Score -- Game Totals -- Final Statistics Valparaiso vs Georgia Southern 11/27/09 7:30 p.m. at Statesoro, Ga., (Hanner Fieldhouse)

## Valparaiso 97 • 2-3

			Total	3-Ptr		Re	boun	ds							
##	Player		FG-FGA	FG-FGA	FT-FTA	Off	Def	Tot	PF	TP	Α	то	Blk	Stl	Min
04	JOHNSON, Cory	f	4-9	0-0	6-7	3	2	5	5	14	2	2	0	0	16
10	McPHERSON, Brandon	g	3-7	2-3	2-2	1	2	3	4	10	6	4	0	2	33
23	KENNEY, Matt	g	1-2	0-1	0-0	0	1	1	0	2	2	1	0	1	14
32	WOOD, Brandon	g	13-18	3-7	10-12	1	8	9	0	39	3	4	0	3	36
45	BROEKHOFF, Ryan	g	5-7	3-5	1-2	1	4	5	2	14	2	0	0	0	25
01	ROGERS, Michael		1-2	1-1	4-4	0	1	1	0	7	0	2	0	1	14
05	WITT, Cameron		1-4	0-0	0-0	0	1	1	4	2	1	1	0	1	13
14	LITTLE, Howard		2-3	0-0	2-3	1	3	4	3	6	4	2	0	4	24
15	BUGGS, Erik		0-0	0-0	0-0	0	0	0	2	0	2	2	0	0	10
20	KURTH, Tommy		0-0	0-0	0-0	0	0	0	0	0	0	1	0	0	3
42	MILOSEVIC, Milos		1-3	0-0	1-2	0	2	2	3	3	1	0	0	0	12
	Team					0	3	3							
	Totals		31-55	9-17	26-32	7	27	34	23	97	23	19	0	12	200
	FG % 1st Half:16-2661.5%FG % 1st Half:6-1250.0%FT % 1st Half:9-1181.8%	2n	d half: 3	5-29 51.7 5-5 60.0 7-21 81.0	0% Gar	me:	31-55 9-17 26-32	5	6.4% 2.9% 1.3%						Deadball Lebounds 1

## Georgia Southern 89 • 1-4

			Total	3-Ptr		Rel	ooun	ds							
##	Player		FG-FGA	FG-FGA	FT-FTA	Off	Def	Tot	PF	TP	Α	то	Blk	Stl	Min
02	SPENCER, Rory	f	6-7	0-0	2-3	2	3	5	4	14	0	1	3	0	31
21	TROUPE, Tyler	f	1-4	0-0	0-0	2	0	2	2	2	2	3	0	1	14
35	BASKERVILLE, Cameron	f	1-1	0-0	2-4	1	3	4	2	4	0	2	0	1	15
10	HANSON, Antonio	g	6-17	6-13	2-2	0	1	1	3	20	2	3	0	3	35
50	POWERS, Willie	g	10-17	3-9	4-4	3	3	6	3	27	6	7	0	2	34
01	RUCKER, Johntavious		1-3	0-1	3-6	1	2	3	1	5	2	2	0	0	21
05	JOHNSON, Antoine		4-11	0-1	1-2	1	2	3	3	9	4	2	1	0	23
13	JANISZEWSKI, K.		0-0	0-0	0-0	0	0	0	0	0	0	0	0	0	2
14	BRANNEN, Jeb		0-0	0-0	0-0	0	1	1	2	0	0	0	0	1	6
22	DRAYTON, Ben		2-6	1-3	3-5	0	3	3	4	8	4	0	0	1	19
	Team					4	4	8							
	Totals		31-66	10-27	17-26	14	22	36	24	89	20	20	4	9	200
									Deadball ebounds 3						

Officials: Roger Ayers, Don Hudson, Everett Summers Technical fouls: Valparaiso-None. Georgia Southern-None. Attendance: 1587

Score by periods		2nd	Total		In	Off	2nd	Fast	
Valparaiso		50	97	Points	Paint	T/O	Chance	Break	В
Georgia Southern	39	50	89	VALPO GSU	38 28	18 19	6 12	2	

Last FG - VALPO 2nd-01:28, GSU 2nd-00:15. Largest lead - VALPO by 21 2nd-13:06, GSU by 5 1st-08:53. Score tied - 9 times. Lead changed - 7 times.